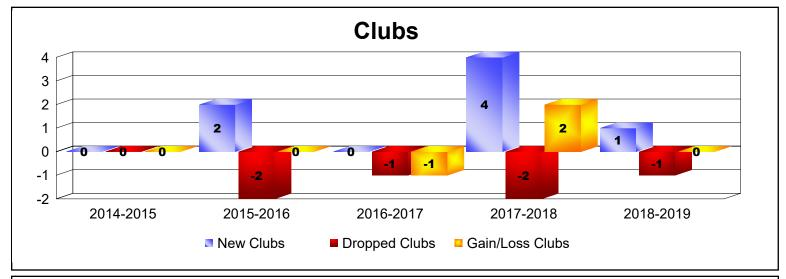
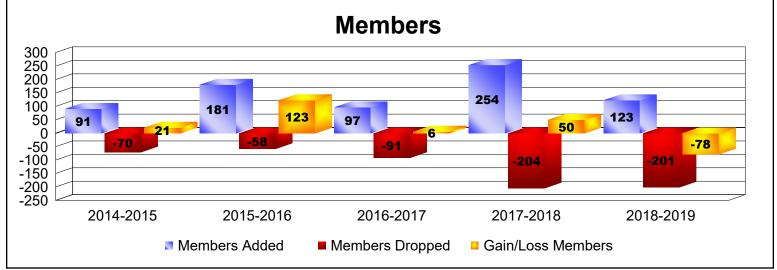
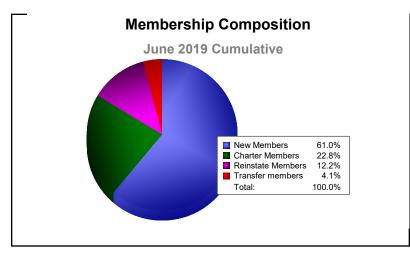
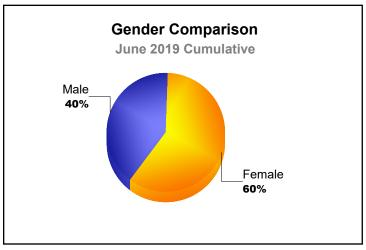
Year	New Clubs	Dropped Clubs	Gain/ Loss Clubs	New Members	Charter Members	Reinstate Members	Transfer Members	Total Member Added	Total Members Dropped	Gain/ Loss Members
2014-2015	0	0	0	88	1	0	2	91	-70	21
2015-2016	2	-2	0	121	58	2	0	181	-58	123
2016-2017	0	-1	-1	97	0	0	0	97	-91	6
2017-2018	4	-2	2	126	120	7	1	254	-204	50
2018-2019	1	-1	0	75	28	15	5	123	-201	-78
Average	1	-1	0	101	41	5	2	149	-125	24





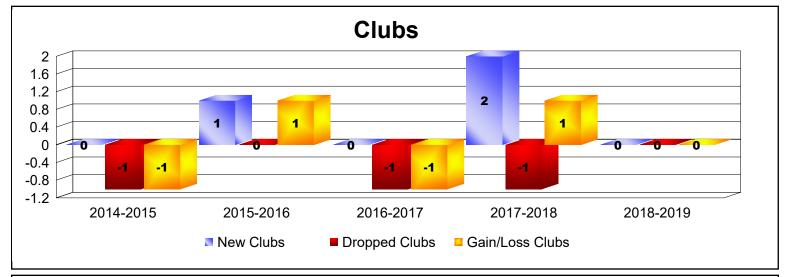


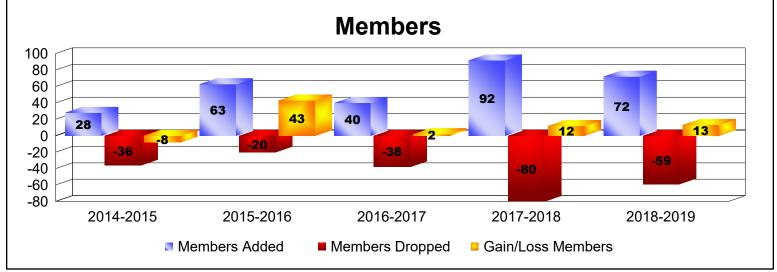


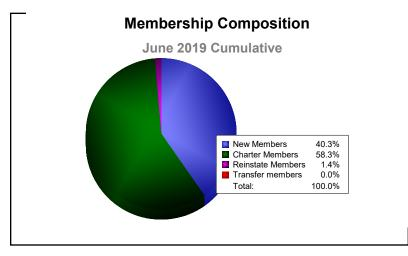
MBR0065 Page 1 of 3 10/23/2019 1:29:21PM

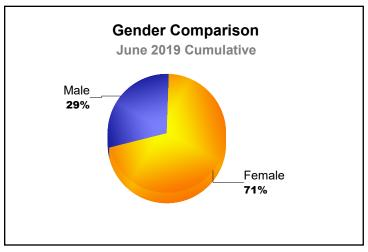
District 204 CNMI As of June 2019 Cumulative

Year	New Clubs	Dropped Clubs	Gain/ Loss Clubs	New Members	Charter Members	Reinstate Members	Transfer Members	Total Member Added	Total Members Dropped	Gain/ Loss Members
2014-2015	0	-1	-1	22	0	2	4	28	-36	-8
2015-2016	1	0	1	30	31	2	0	63	-20	43
2016-2017	0	-1	-1	38	0	2	0	40	-38	2
2017-2018	2	-1	1	48	43	1	0	92	-80	12
2018-2019	0	0	0	29	42	1	0	72	-59	13
Average	1	-1	0	33	23	2	1	59	-47	12



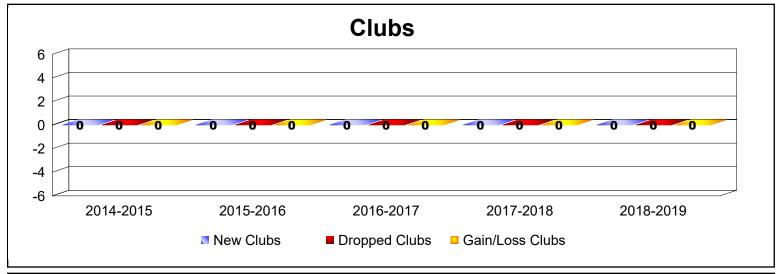


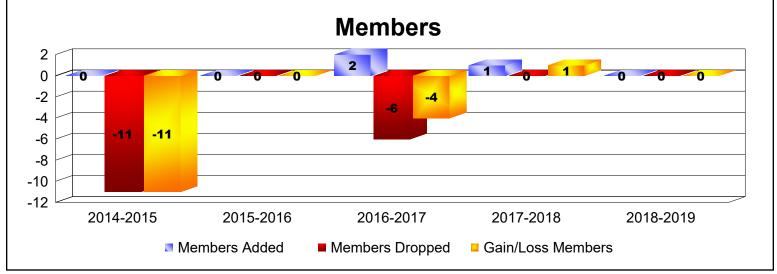


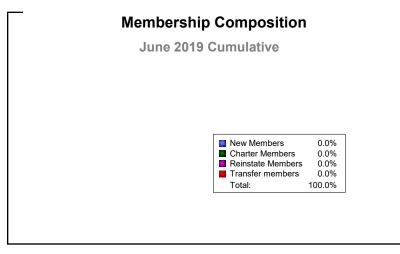


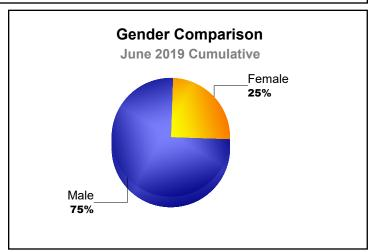
MBR0065 Page 2 of 3 10/23/2019 1:29:21PM

Year	New Clubs	Dropped Clubs	Gain/ Loss Clubs	New Members	Charter Members	Reinstate Members	Transfer Members	Total Member Added	Total Members Dropped	Gain/ Loss Members
2014-2015		0	0	0	0	0	0	0	-11	-11
2015-2016	0	0	0	0	0	0	0	0	0	0
2016-2017	0	0	0	2	0	0	0	2	-6	-4
2017-2018	0	0	0	1	0	0	0	1	0	1
2018-2019	0	0	0	0	0	0	0	0	0	0
Average	0	0	0	1	0	0	0	1	-3	-3









MBR0065 Page 3 of 3 10/23/2019 1:29:21PM